How to apply as an International Student

Step 1: Select the Program you want to study



Step 2: Review Admission Requirements

Above 19 years of age

A completed Protégé School International Application Form

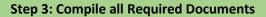
A photocopy of your Passport or Birth Certificate

An **application fee of \$100** (Canadian dollars) made payable to Proteges School by international money order. (Non-refundable)

Academic Credentials requirements for International Student:

An Achieved Academic standing equal to 12 years of primary and secondary education or Completion of a college or university post-secondary program

Proof of English Language Proficiency is required if English is not the applicant's 1st Language



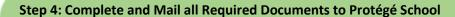
Protégé School International Application form

Copies of original certified secondary school graduation transcripts for diploma and degree programs and/or any college or university transcripts for post-secondary programs and degrees.

 All documents must be accompanied by a notarized, official translation into English (where applicable).

Proof of English language proficiency (i.e. TOEFL, IELTS, CanTest) must be submitted as well.

Proof of vaccination in English or French (or a Certified/notarized certified translation) must be submitted as well.



Submit all documents and the Application Fee Payment by mail to:

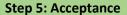
Protégé School

Toronto Campus – International Student Centre

3390 Midland Avenue, Unit 10

Toronto, Ontario, Canada M1V 5K3

Phone: 1.416.754.9866 Fax: 1.416.754.4439 email: international@protegeschool.com



Confirm by fax or email to international@protegeschool.com

Payment of Tuition and other Required Fees







Prior to Arriving in Canada

Step 1: Finalize Arrangements for the 3-day Mandatory Quarantine Before Arrival in Canada

International students *MUST arrange and finalize* their quarantine accommodation with the School at least 8 weeks prior to their arrival date.

Confirm your eligibility for health-care in Canada

More information can be found at Protegeschool.com under "International Students"



Step 2: Research about Living and Studying in Canada and What to Bring

Researching information about Canada will assist you to understand more about Canada before leaving your country for Canada.



Step 3: What you need to know before leaving your country and upon arrival in Canada

Prepare all Important Documents

Attend a virtual orientation session 2 weeks prior to leaving for Canada

Customs: Be aware of what you're allowed and not allowed to bring across the border

Students **MUST** download f the **ArriveCan** App and submit all required documents, including the proof of COVID-19 Vaccination before arriving in Canada



Step 4: Upon Arrival

Arrive 15 days prior to your first day of study

You are required to use Protégé School's airport pickup to transport you to your **mandatory 3-day quarantine period accommodation**

You (and your family members) will undergo COVID-19 Test at the 8-day on your arrival.